



# **Travel USA Visitor Profile**

**Bluesgrass, Blues & BBQ** 



2020

#### Introduction

- Longwoods International began tracking domestic American travelers in 1985, and has conducted large-scale syndicated visitor research quarterly since 1990.
- It is currently the largest ongoing study conducted of American travelers, providing our clients with more reliable data and greater ability to home in on key market segments of interest.
- The visitor profile data for this portion of the report is drawn directly from the survey and is a combination of 2019 and 2020 trips. This is to ensure a sufficient sample base for reliable results
- However, visitor volumes and expenditures represent 2020 only. These are based on our survey data and a careful review of other known destination data sources to ensure that our estimates are as accurate as possible, such as government data and STR reporting.
- A **day trip** is any journey for business or pleasure, outside your community and not part of your normal routine, that did not include an overnight stay. Day trips involve travel of more than 50 miles from home.

### Methodology

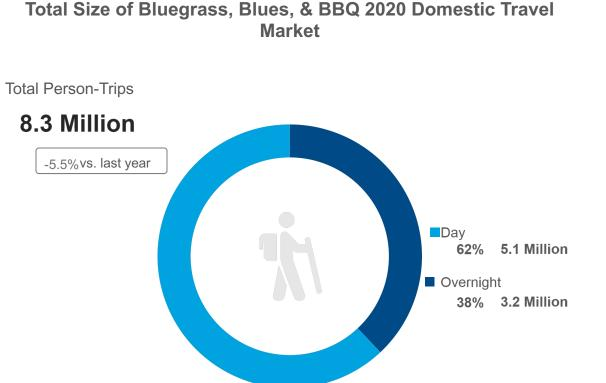
Each quarter, a random, projectable sample of adult members (18 years of age and over) of a major U.S. consumer panel is invited to participate in the **Longwoods Travel USA**<sup>®</sup> survey. Respondents are selected to be representative of the U.S. adult population.

For Bluegrass, Blues, & BBQ, the following sample was achieved in 2020:



For analysis, data were weighted on key demographics to correct for any differences between the sample and U.S. population targets.

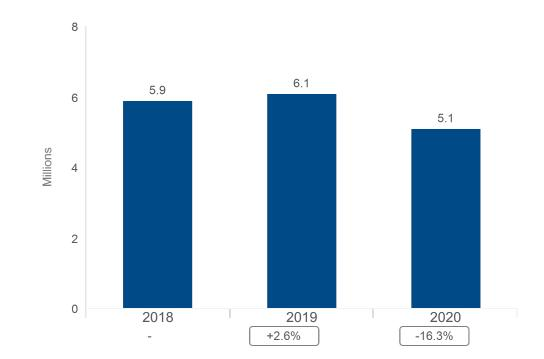








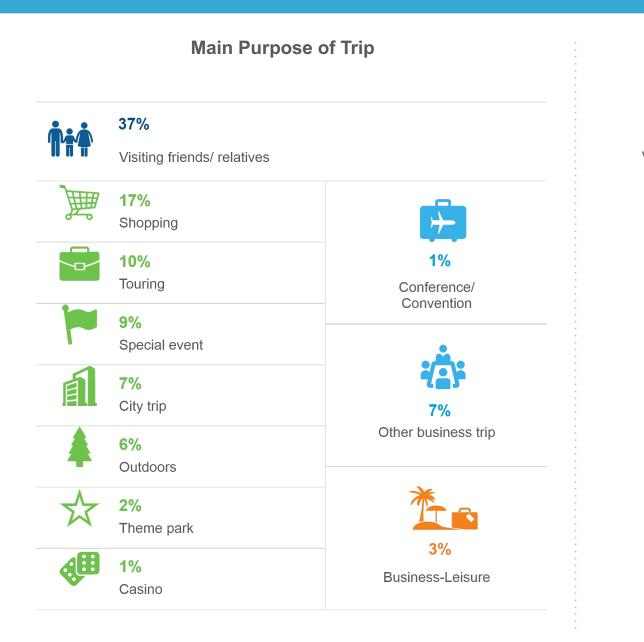
Day Trips to Bluegrass, Blues, & BBQ



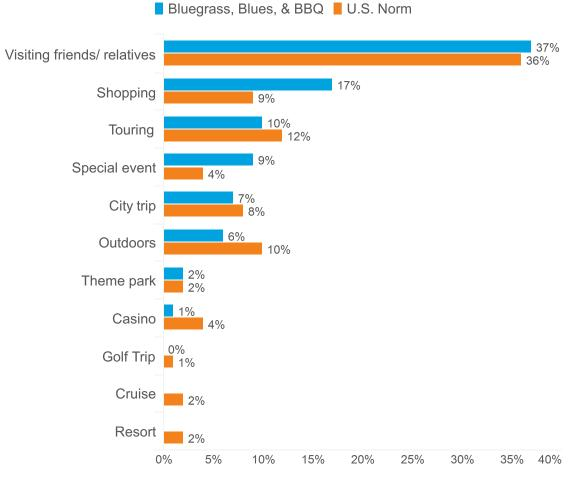


### **Bluegrass, Blues, & BBQ's Day Trip Characteristics**

#### Base: 2019/2020 Day Person-Trips



#### Main Purpose of Leisure Trip





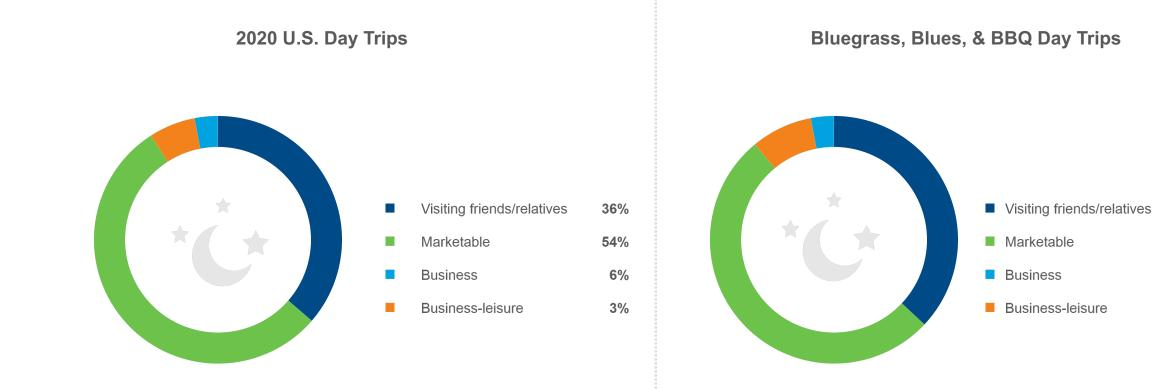
### **Structure of the U.S. and Day Travel Market**

37%

52%

8%

3%



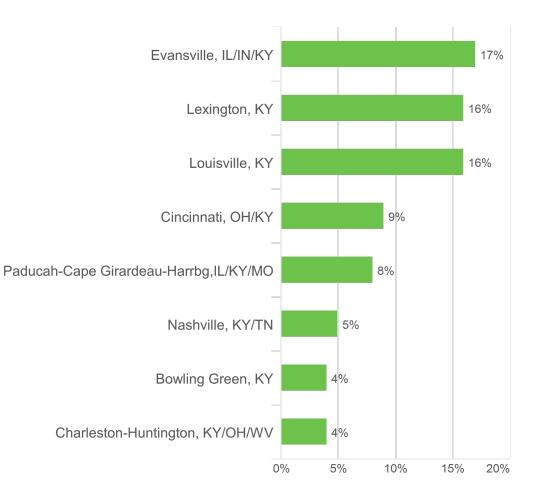


### **Bluegrass, Blues, & BBQ's Day Trip Characteristics**

#### Base: 2019/2020 Day Person-Trips



#### **DMA Origin Of Trip**

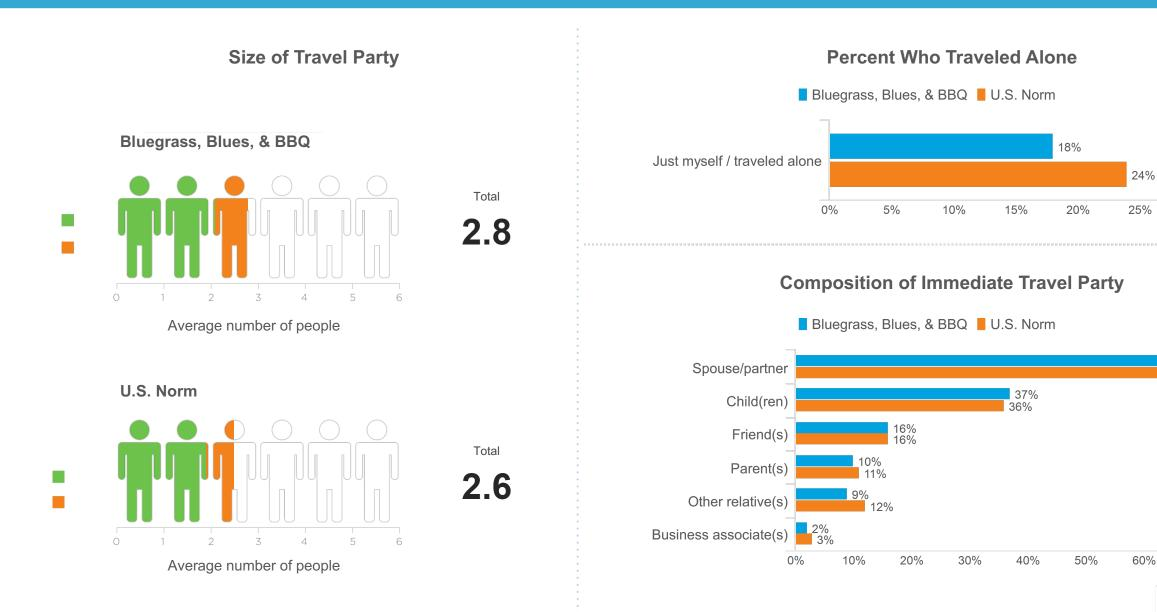


### **Bluegrass, Blues, & BBQ's Day Trip Characteristics**

30%

64%

63%





70%

### Bluegrass, Blues, & BBQ: During Trip

#### Base: 2020 Day Person-Trips

### **Activity Groupings**

#### **Outdoor Activities**



U.S. Norm: 36%





ໂ

U.S. Norm: 45%

#### **Cultural Activities**



U.S. Norm: 17%

#### **Sporting Activities**



Business Activities



U.S. Norm: 10%

## **Activities and Experiences (Top 10)**

	Bluegrass, Blues, & BBQ	U.S. Norm
Shopping	29%	20%
Local parks/playgrounds	14%	6%
Landmark/historic site	14%	8%
Sightseeing	13%	13%
Hiking/backpacking	10%	7%
Fishing	8%	5%
Nature tours/wildlife viewing/birding	8%	5%
Attending celebration	7%	9%
Camping	6%	3%
National/state park	6%	6%

Question updated in 2020

### Bluegrass, Blues, & BBQ: During Trip


#### Shopping Types on Trip

•		Bluegrass, Blues, & BBQ	U.S. Norm
	Outlet/mall shopping	69%	49%
	Big box stores (Walmart, Costco)	41%	31%
<b>.</b>	Convenience/grocery shopping	41%	28%
	Boutique shopping	22%	21%
	Antiquing	14%	12%
	Souvenir shopping	6%	20%

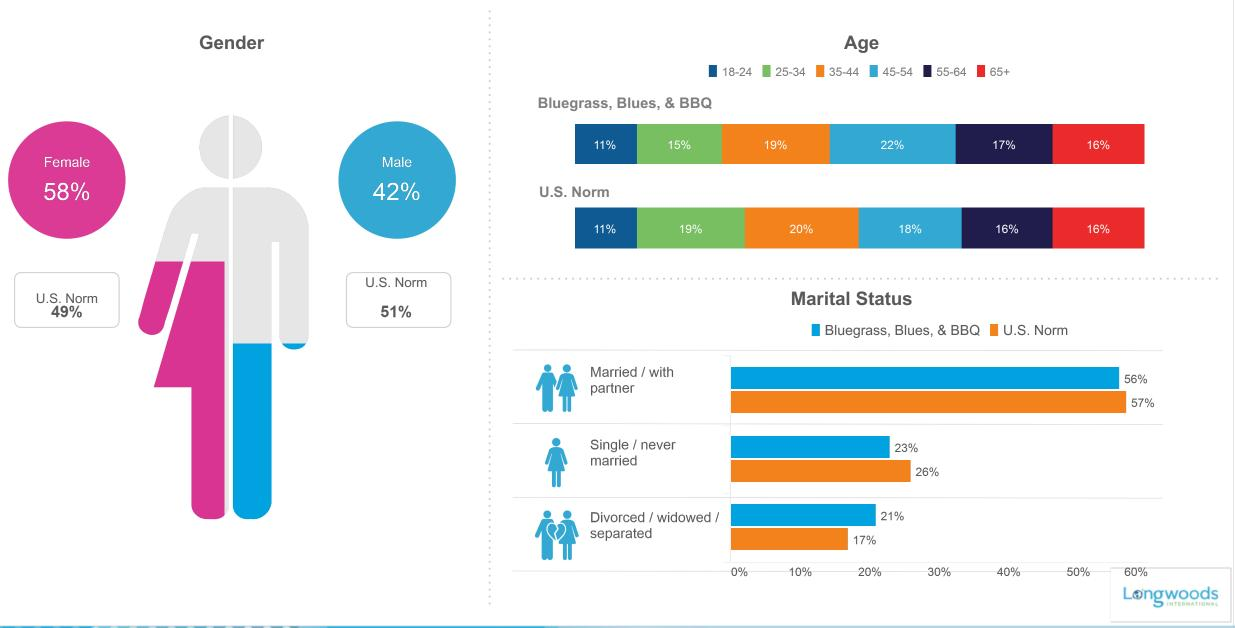
Base is the 29% of travelers who shopped on their trip.

Question added in 2020

#### **Dining Types on Trip**

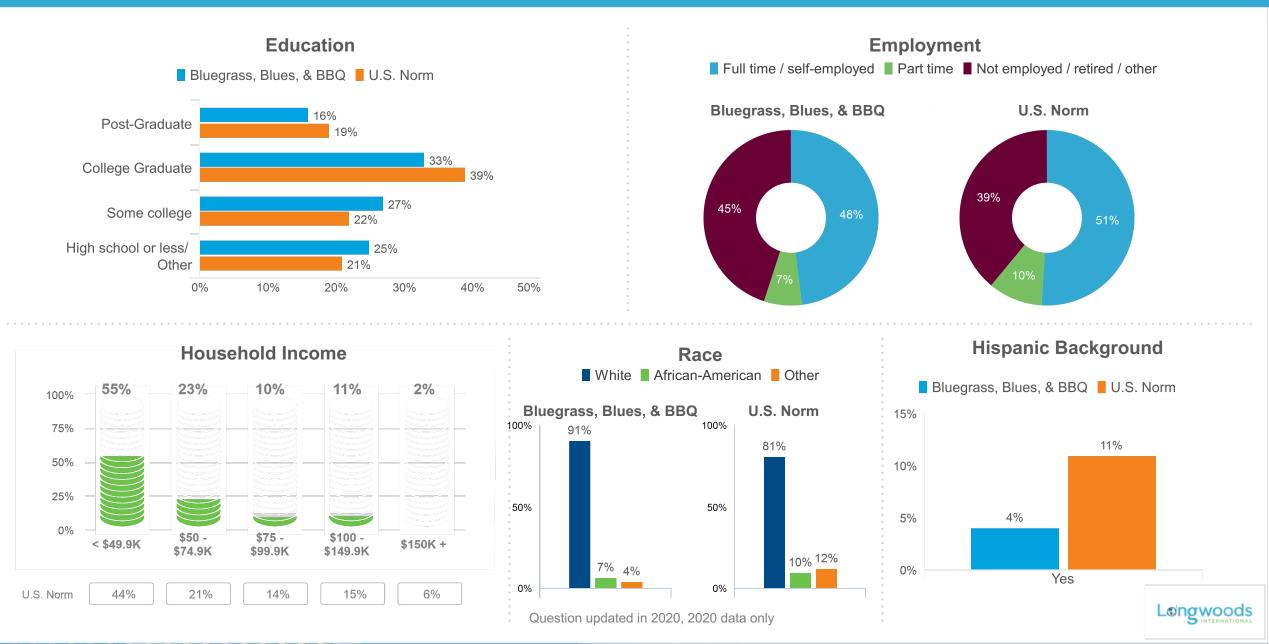


### Demographic Profile of Day Bluegrass, Blues, & BBQ Visitors



### Demographic Profile of Day Bluegrass, Blues, & BBQ Visitors

#### Base: 2019/2020 Day Person-Trips



### Demographic Profile of Day Bluegrass, Blues, & BBQ Visitors

#### **Household Size**



55%

22%

22%

20%

**Children in Household** 



#### **U.S. Norm**

No children under 18	56%
Any 13-17	21%
Any 6-12	24%
Any child under 6	16%

