



# **Travel USA Visitor Profile**

**Northern Kentucky River** 



### Introduction

- Longwoods International began tracking domestic American travelers in 1985, and has conducted large-scale syndicated visitor research quarterly since 1990.
- It is currently the largest ongoing study conducted of American travelers, providing our clients with more reliable data and greater ability to home in on key market segments of interest.
- An **overnight trip** is any journey for business or pleasure, outside your community and not part of your normal routine, where you spent one more nights away from home.
- This report provides an overview for Northern Kentucky River Region's domestic tourism business in 2020.

### Methodology

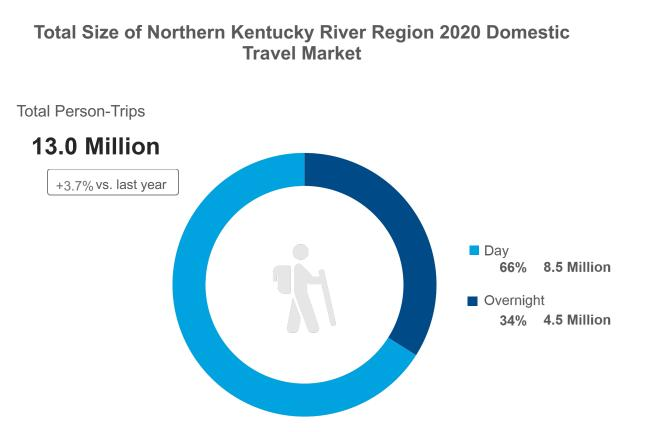
Each quarter, a random, projectable sample of adult members (18 years of age and over) of a major U.S. consumer panel is invited to participate in the **Longwoods Travel USA**<sup>®</sup> survey. Respondents are selected to be representative of the U.S. adult population.

For Northern Kentucky River Region, the following sample was achieved in 2020:



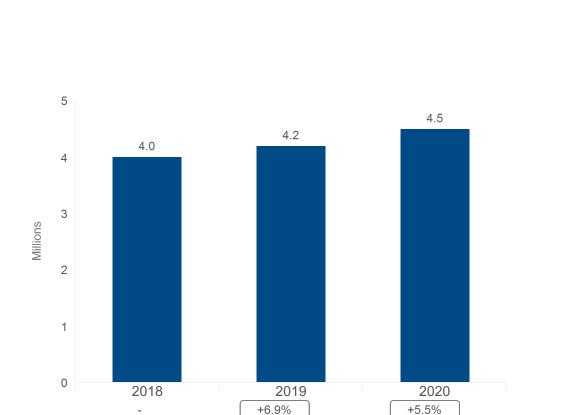
For analysis, data were weighted on key demographics to correct for any differences between the sample and U.S. population targets.







# Size and Structure of Northern Kentucky River Region's Domestic Travel Market



**Overnight Trips to Northern Kentucky River Region** 

Past Visitation to Northern Kentucky River Region

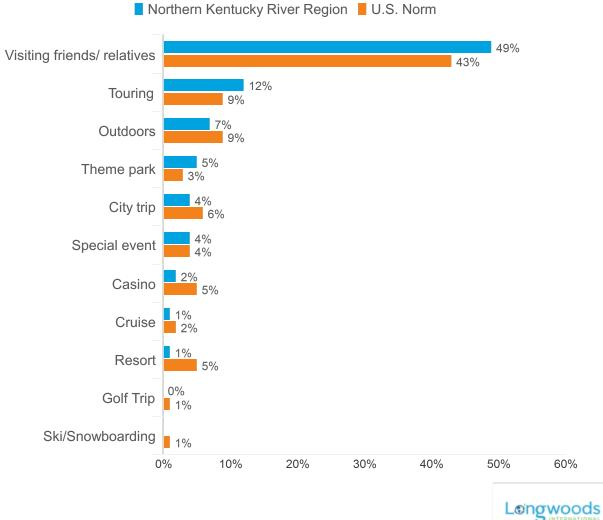
72% of overnight travelers to Northern Kentucky River Region are repeat visitors

of overnight travelers to NorthernKentucky River Region had visitedbefore in the past 12 months





### Main Purpose of Leisure Trip



2020 U.S. Overnight Trips

# Visiting friends/relatives Marketable Business Business-leisure

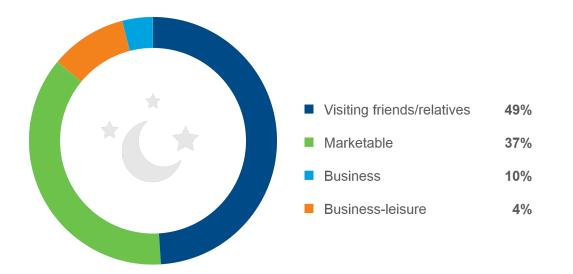
43%

45%

7%

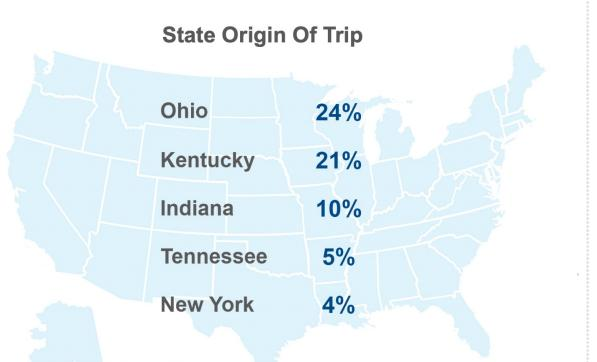
4%

### 2020 Northern Kentucky River Region Overnight Trips

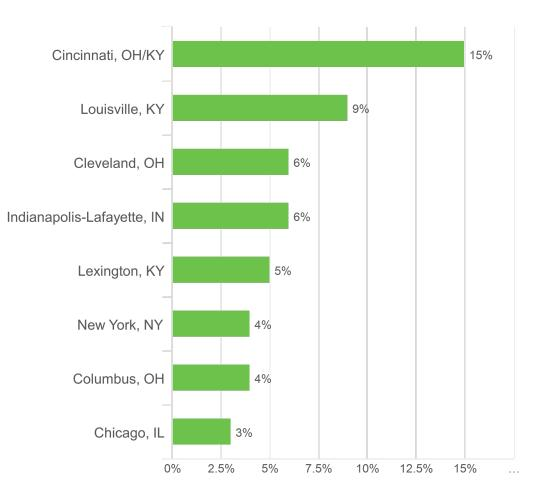




### Base: 2020 Overnight Person-Trips

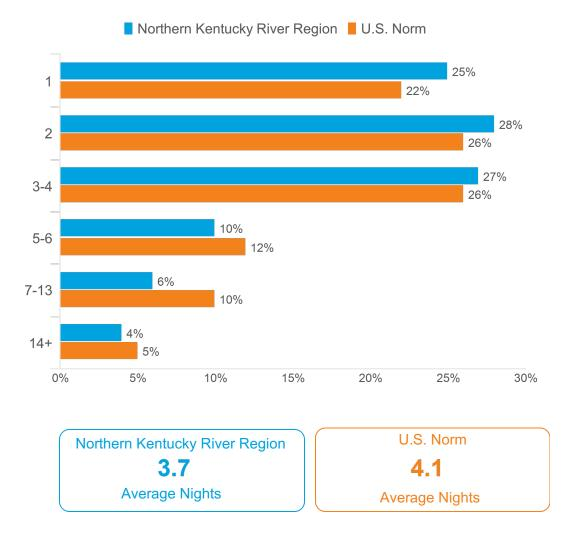


### DMA Origin Of Trip



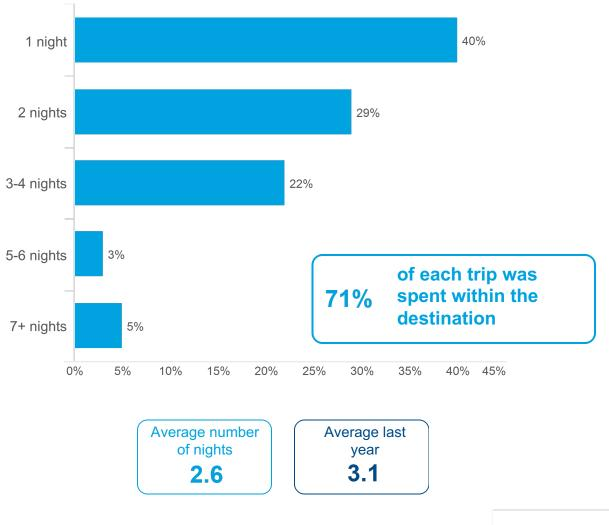
### Base: 2020 Overnight Person-Trips

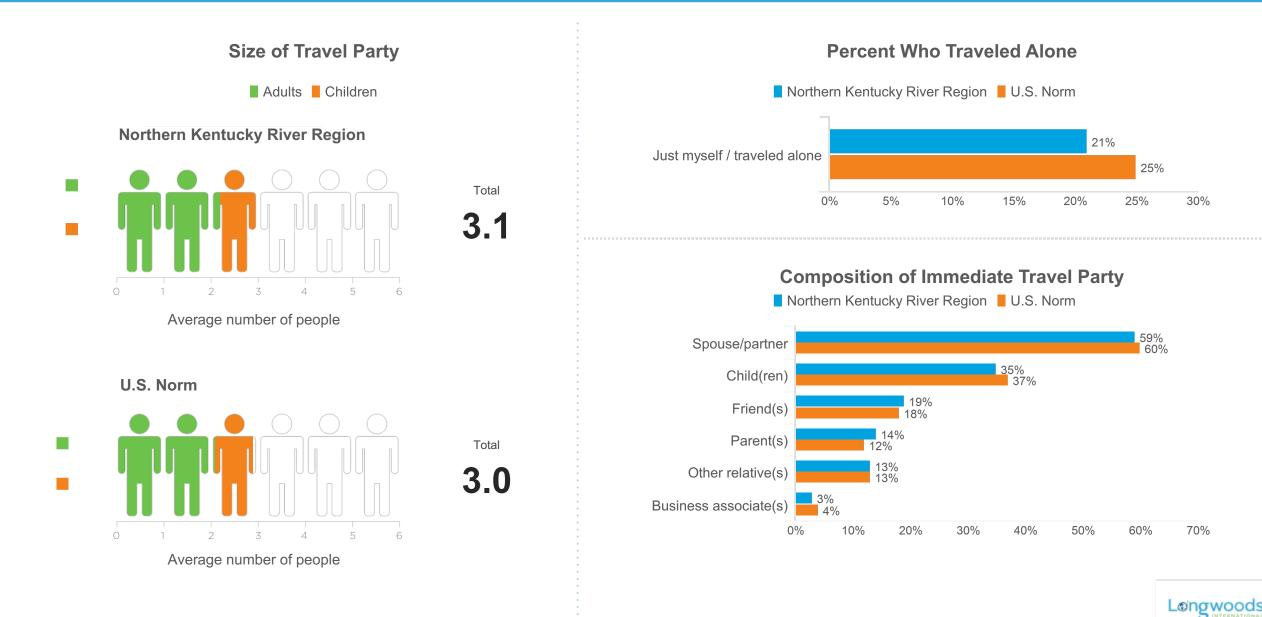
Longwoods



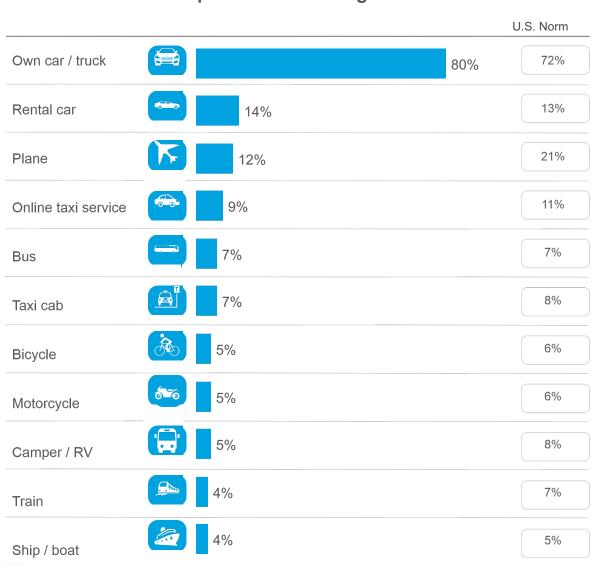
### Total Nights Away on Trip



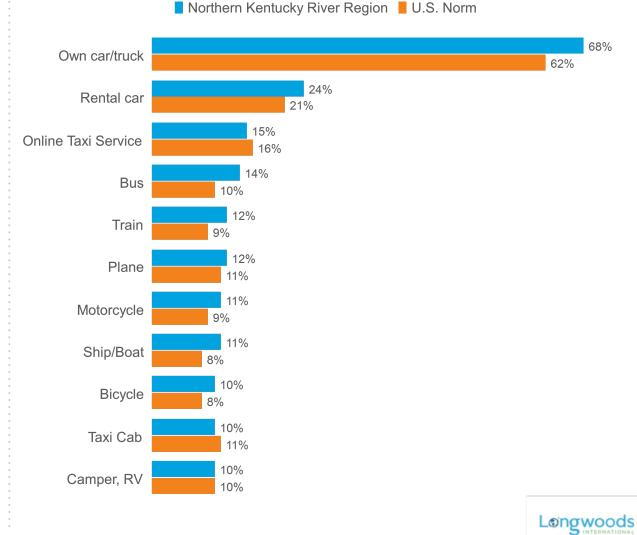




**Transportation Used to get to Destination** 



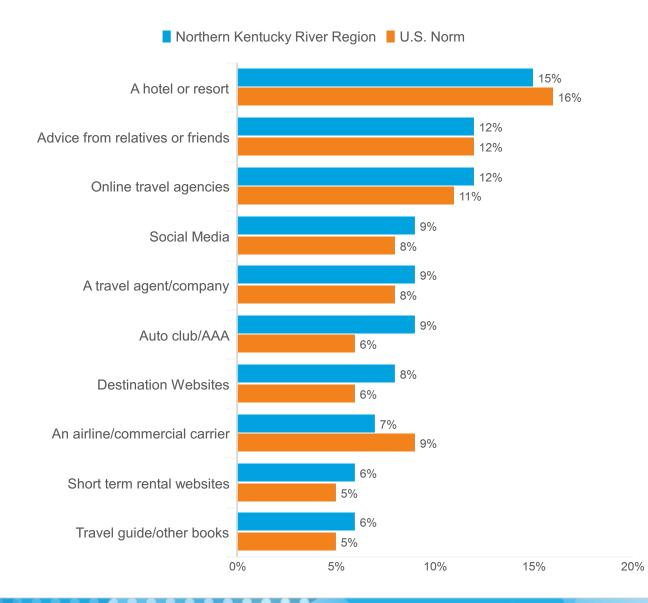
### Transportation Used within Destination



Question updated in 2020

# Northern Kentucky River Region: Pre-Trip

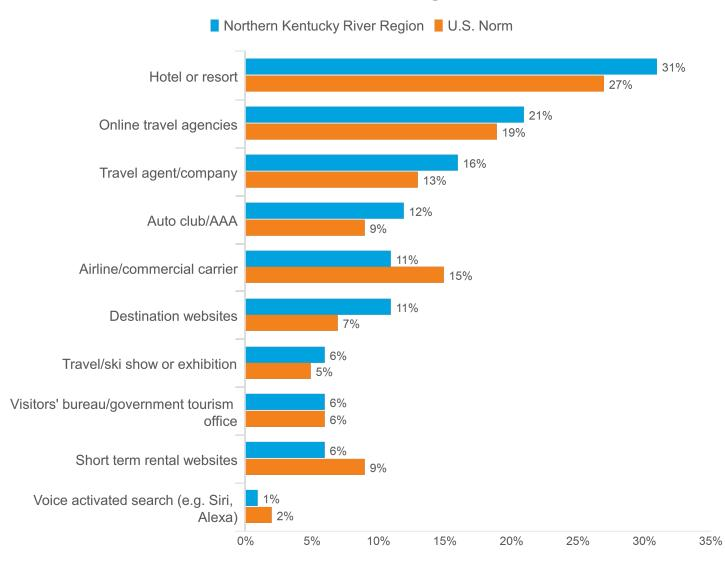
### **Trip Planning Information Sources**



### Length of Trip Planning

	Northern Kentucky River Region	U.S. Norm
1 month or less	31%	33%
2 months	13%	15%
3-5 months	16%	15%
6-12 months	10%	11%
More than 1 year in advance	7%	4%
Did not plan anything in advance	22%	21%

### Base: 2020 Overnight Person-Trips



### Method of Booking

### Accommodations

		Northern Kentucky River Region	U.S. Norm
	Hotel	39%	36%
	Home of friends / relatives	24%	22%
	Motel	16%	12%
	Resort hotel	10%	10%
<b>D</b>	Country inn / lodge	7%	4%
	Bed & breakfast	6%	7%
	Campground / RV park	6%	6%

# Northern Kentucky River Region: During Trip

### Base: 2020 Overnight Person-Trips

# **Activity Groupings**

### **Outdoor Activities**



U.S. Norm: 48%



U.S. Norm: 53%

### **Cultural Activities**



0.5. Norm: 203

### **Sporting Activities**



U.S. Norm: 15%





U.S. Norm: 17%

# **Activities and Experiences (Top 10)**

	Northern Kentucky River Region	U.S. Norm
Shopping	22%	22%
Museum	16%	9%
Attending celebration	16%	13%
Sightseeing	16%	16%
Swimming	14%	12%
Aquarium	12%	5%
Local parks/playgrounds	12%	9%
Bar/nightclub	11%	11%
Ζοο	11%	6%
Fishing	11%	7%

# Northern Kentucky River Region: During Trip

### Shopping Types on Trip

		Northern Kentucky River Region	U.S. Norm
	Convenience/grocery shopping	46%	43%
1	Outlet/mall shopping	44%	49%
	Souvenir shopping	38%	37%
	Big box stores (Walmart, Costco)	38%	36%
	Boutique shopping	24%	26%
	Antiquing	16%	12%

Base is the 22% of travelers who shopped on their trip.

. . . . . . . . . .

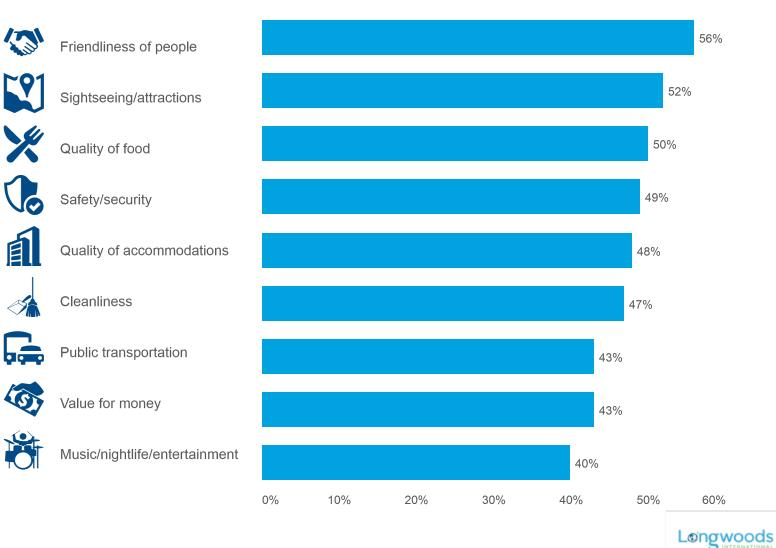
### **Dining Types on Trip**

		Northern Kentucky River Region	U.S. Norm
<b>(4</b> )	Unique/local food	40%	40%
BU	Food delivery service (UberEATS, DoorDash, etc.)	24%	20%
	Street food/food trucks	20%	19%
entre Entre	Picnicking	17%	13%
	Fine/upscale dining	16%	20%
	Gastropubs	9%	8%



### % Very Satisfied with Trip





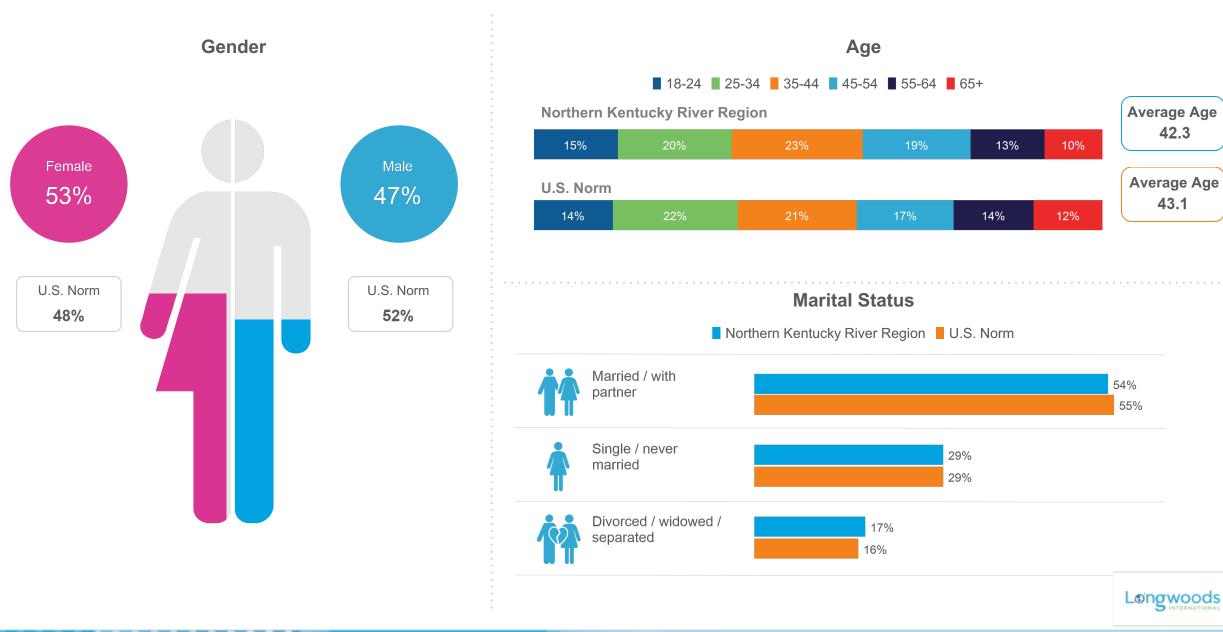
Question updated in 2020

# **Demographic Profile of Overnight Northern Kentucky River Region Visitors**

Base: 2020 Overnight Person-Trips

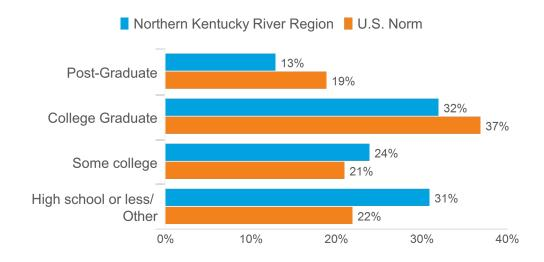
42.3

43.1

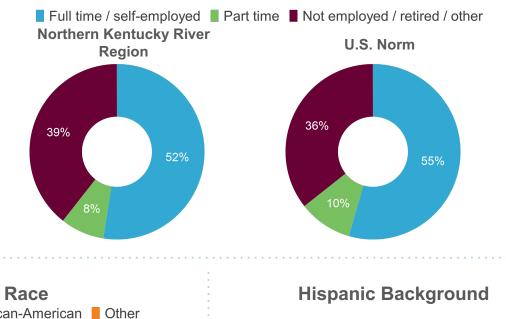


# Demographic Profile of Overnight Northern Kentucky River Region Visitors

### Base: 2020 Overnight Person-Trips

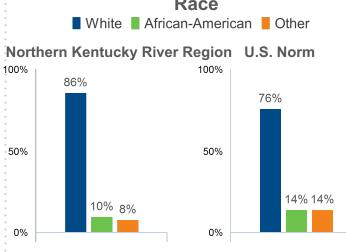


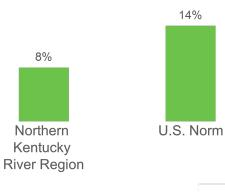
### Education



Employment

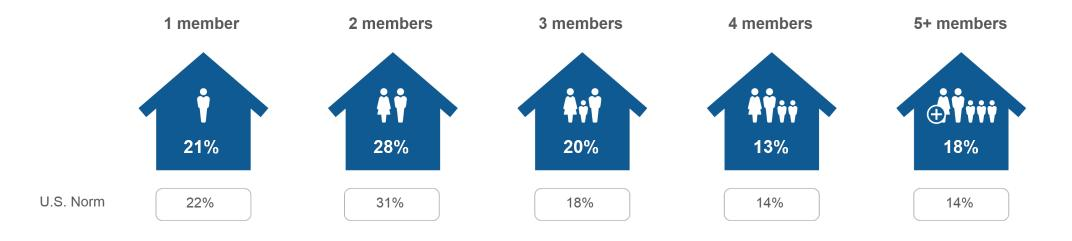






# Demographic Profile of Overnight Northern Kentucky River Region Visitors

### **Household Size**



### **Children in Household**



Northern	Kentucky	<b>River</b>	Region

No children under 18	48%
Any 13-17	23%
Any 6-12	30%
Any child under 6	24%

### U.S. Norm

No children under 18	52%
Any 13-17	23%
Any 6-12	27%
Any child under 6	19%